

DAILY SPICES REPORT

4 Jan 2024

- JEERA
- DHANIYA
- TURMERIC



Kedia Stocks & Commodities Research Pvt. Ltd.



Research Advisory | White Labelling | Digital Marketing

Daily Spices Update

04 Jan 2024

NCDEX Future Market Update

| Commodity | Expiry | Open | High | Low | Close | % Change |
|-----------|-----------|-----------|-----------|-----------|-----------|----------|
| TURMERIC | 19-Apr-24 | 14,090.00 | 14,090.00 | 13,632.00 | 13,754.00 | -2.55 |
| TURMERIC | 20-Jun-24 | 13,826.00 | 13,936.00 | 13,826.00 | 13,882.00 | -2.16 |
| JEERA | 19-Jan-24 | 29,885.00 | 31,300.00 | 29,355.00 | 31,290.00 | 5.96 |
| JEERA | 20-Mar-24 | 28,000.00 | 28,100.00 | 27,210.00 | 27,810.00 | 1.27 |
| DHANIYA | 19-Jan-24 | 7,032.00 | 7,064.00 | 6,820.00 | 6,852.00 | -2.92 |
| DHANIYA | 19-Apr-24 | 7,788.00 | 7,808.00 | 7,620.00 | 7,684.00 | -1.39 |

Spot Market Update

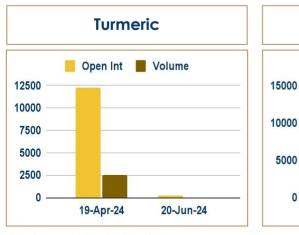
| Commodity | Place | Price | % Chg |
|----------------------------|-----------|-----------|-------|
| Jeera | उंझा | 30,983.50 | 0.42 |
| Jeera | जोधपुर | 33,750.00 | 3.85 |
| Dhaniya | गोंडल | 7,429.00 | -0.7 |
| Dhaniya | कोटा | 7,398.25 | -1.59 |
| Turmeric (Unpolished) | निजामाबाद | 12,617.50 | -0.61 |
| Turmeric (Farmer Polished) | निजामाबाद | 13,156.90 | -1.07 |

Currency Market Update

| Currency | Country | Rates |
|----------|------------|--------|
| USDINR | India | 83.31 |
| USDCNY | China | 7.16 |
| USDBDT | Bangladesh | 109.76 |
| USDHKD | Hongkong | 7.81 |
| USDMYR | Malaysia | 4.64 |
| USDAED | UAE | 3.67 |
| EURUSD | Europe | 1.09 |

Open Interest Snapshot

| Commodity | Expiry | % Change | % Oi Change | Oi Status |
|-----------|-----------|----------|-------------|------------------|
| TURMERIC | 19-Apr-24 | -2.55 | -0.93 | Long Liquidation |
| TURMERIC | 20-Jun-24 | -2.16 | -2.56 | Long Liquidation |
| JEERA | 19-Jan-24 | 5.96 | -3.82 | Short Covering |
| JEERA | 20-Mar-24 | 1.27 | 5.79 | Fresh Buying |
| DHANIYA | 19-Jan-24 | -2.92 | -7.10 | Long Liquidation |
| DHANIYA | 19-Apr-24 | -1.39 | 5.60 | Fresh Selling |



Disclaimer: http://bit.ly/2ziDavw

kediaadvisory.com

in @kediaadvisory

0 -



19-Apr-24



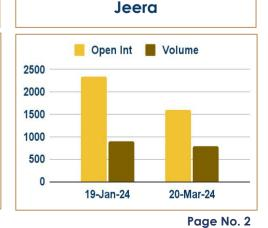
/kediaadvisory

OI & Volume Chart

Dhaniya

📒 Open Int 📕 Volume

19-Jan-24



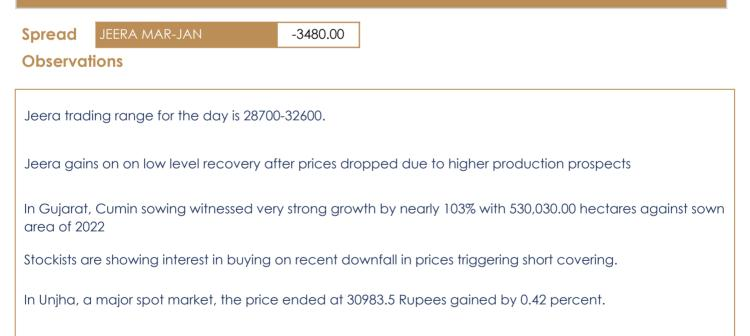
KEDIA ADVISORY

KEDIA ADVISORY

Technical Snapshot



BUY JEERA JAN @ 30500 SL 30000 TGT 31500-32000. NCDEX



Trading Levels

| Commodity | Expiry | Close | R2 | R1 | PP | S1 | S2 |
|-----------|-----------|-----------|----------|----------|----------|----------|----------|
| JEERA | 19-Jan-24 | 31,290.00 | 32600.00 | 31950.00 | 30650.00 | 30000.00 | 28700.00 |
| JEERA | 20-Mar-24 | 27,810.00 | 28600.00 | 28210.00 | 27710.00 | 27320.00 | 26820.00 |

Disclaimer: http://bit.ly/2ziDavw



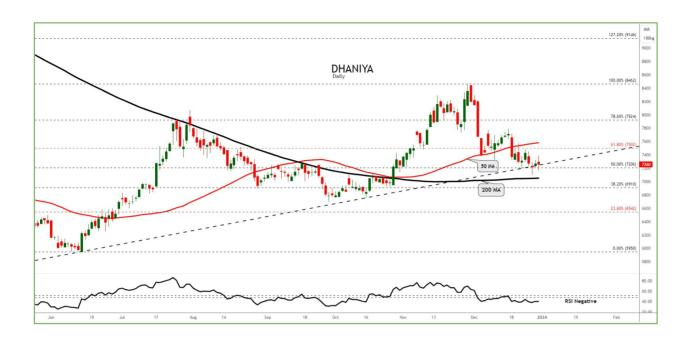




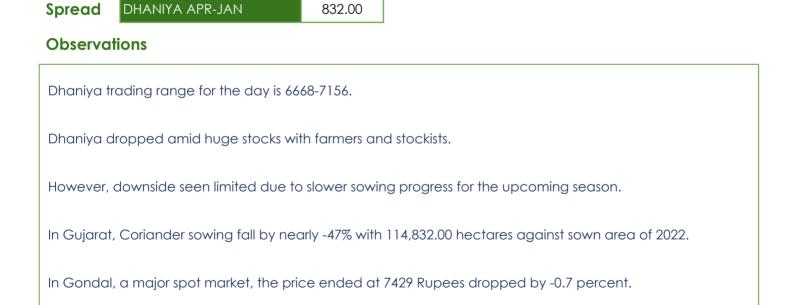


KEDIA ADVISORY

Technical Snapshot



BUY DHANIYA JAN @ 6800 SL 6700 TGT 6900-7000. NCDEX



Trading Levels


| Commodity | Expiry | Close | R2 | R1 | PP | \$1 | S2 |
|-----------|-----------|----------|---------|---------|---------|---------|---------|
| DHANIYA | 19-Jan-24 | 6,852.00 | 7156.00 | 7004.00 | 6912.00 | 6760.00 | 6668.00 |
| DHANIYA | 19-Apr-24 | 7,684.00 | 7892.00 | 7788.00 | 7704.00 | 7600.00 | 7516.00 |

Disclaimer: http://bit.ly/2ziDavw

kediaadvisory.com









Technical Snapshot



BUY TURMERIC APR @ 13600 SL 13400 TGT 13900-14200. NCDEX



MERIC JUN-APR

128.00

Observations

Turmeric trading range for the day is 13368-14284.

Turmeric prices drop due to slower buying activities and release of stocks.

Pressure on prices due to improved crop condition and favorable weather.

Turmeric exports during Apr-Oct 2023, rose by 2.63 percent at 1,02,162.94 tonnes as compared to Apr-Oct 2022.

In Nizamabad, a major spot market, the price ended at 13156.9 Rupees dropped by -1.07 percent.

Trading Levels

| Commodity | Expiry | Close | R2 | R1 | PP | S 1 | S2 |
|-----------|-----------|-----------|----------|----------|----------|------------|----------|
| TURMERIC | 19-Apr-24 | 13,754.00 | 14284.00 | 14020.00 | 13826.00 | 13562.00 | 13368.00 |
| TURMERIC | 20-Jun-24 | 13,882.00 | 13992.00 | 13938.00 | 13882.00 | 13828.00 | 13772.00 |

Disclaimer: http://bit.ly/2ziDavw



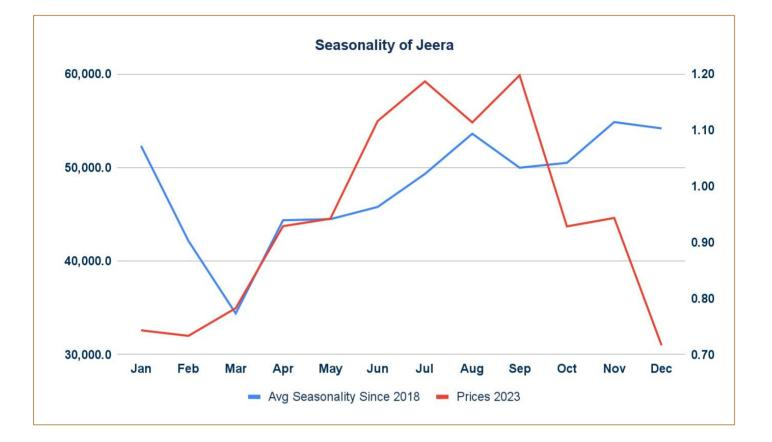


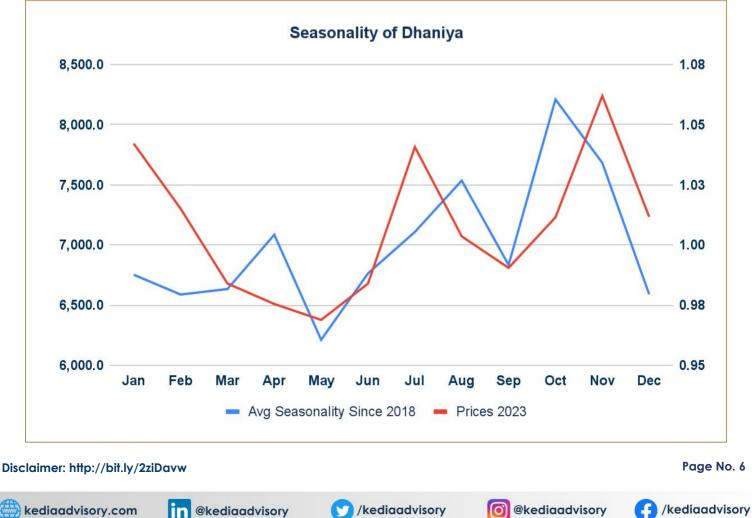




Seasonality 04 Jan 2024

KEDIA ADVISORY



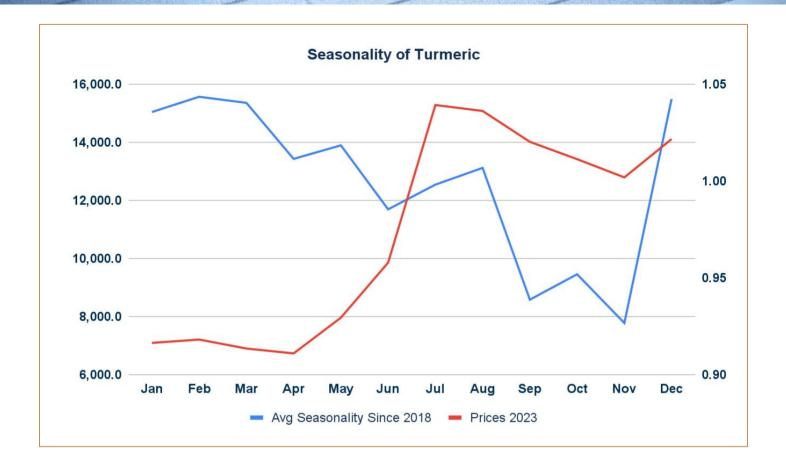


Seasonality & Circulars

KEDIA ADVISORY

8

04 Jan 2024



| Description | Notification Date |
|--|-------------------|
| List of Holidays for Cardamom E-auction Centres for the Crop Season 2023-24. | 2023-03-13 |
| 'VARTHALAP'- Hindi Conversation Competition reg. | 2023-12-08 |
| Public Notice Regarding Cardamom Auction | 2023-12-16 |
| Circular No:13/2023-24 -SPS and TBT notification pertaining to Spices - reg. | 2023-12-21 |
| Schedule for conducting e-auctions at E-auction Centre at Puttady & Bodinayakanur from 30.12.2023 to 12.1.2024 | 2023-12-28 |
| Modification in Schedule of Cardamom e-auction | 2024-01-01 |
| | |

Disclaimer: http://bit.ly/2ziDavw





KEDIA ADVISORY

This Report is prepared and distributed by Kedia Stocks & Commodities Research Pvt Ltd. Our SEBI REGISTRATION NUMBER - INH000006156. for information purposes only. The recommendations, if any, made herein are expressions of views and/or opinions and should not be deemed or construed to be neither advice for the purpose of purchase or sale through KSCRPL nor any solicitation or offering of any investment /trading opportunity. These information/opinions/ views are not meant to serve as a professional investment guide for the readers. No action is solicited based upon the information provided herein. Recipients of this Report should rely on information/data arising out of their own investigations. Readers are advised to seek independent professional advice and arrive at an informed trading/investment decision before executing any trades or making any investments. This Report has been prepared on the basis of publicly available information, internally developed data and other sources believed by KSCRPL to be reliable. KSCRPL or its directors, employees, affiliates or representatives do not assume any responsibility for or warrant the accuracy, completeness, adequacy and reliability of such information/opinions/ views. While due care has been taken to ensure that the disclosures and opinions given are fair and reasonable, none of the directors, employees, affiliates or representatives of KSCRPL shall be liable for any direct, indirect, special, incidental, consequential, punitive or exemplary damages, including lost profits arising in any way whatsoever from the information/opinions/views contained in this Report. The possession, circulation and/or distribution of this Report may be restricted or regulated in certain jurisdictions by appropriate laws. No action has been or will be taken by KSCRPL in any jurisdiction (other than India), where any action for such purpose (s) is required. Accordingly, this Report shall not be possessed, circulated and/ or distributed in any such country or jurisdiction unless such action is in compliance with all applicable laws and regulations of such country or jurisdiction. KSCRPL requires such a recipient to inform himself about and to observe any restrictions at his own expense, without any liability to KSCRPL. Any dispute arising out of this Report shall be subject to the exclusive jurisdiction of the Courts in India.

DISCLAIMER

201 Int 11 11 11

KEDIA ADVISORY

KEDIA STOCKS & COMMODITIES RESEARCH PVT LTD

Mumbai, India SEBI REGISTRATION NUMBER - INH000006156 For more details, please contact: +91 93234 06035 / 96195 51022 Email: info@kediaadvisory.com

Regd.Off.: 1, 2, 3 & 4, 1st Floor, Tulip Bldg, Flower Valley Complex, Khadakpada Circle, Kalyan-(W), Mumbai-421301